TATA STEEL



Candidate Help & Support

Frequently Asked Questions

Click on the questions below to find answers to the most frequently asked questions

Applications

How do I apply for a vacancy?

I have clicked on apply, but nothing has happened?

How can I check on the progress of my application?

How can I amend my application?

How can I withdraw my application?

Email Alerts

I would like to create a 'job alert' search
I would like to edit or delete a 'job alert' search

My Account

How do I create a profile without applying for a vacancy? (Join our Talent Community)

I would like to change my registered details

I have forgotten my password – how can I access my account?

How do I change my password?

How do I remove my Candidate Profile?


General

Contact the Recruitment Team

Applications

How do I apply for a vacancy?

To apply for a position you have seen on our site click the 'Apply Now' button at the top of the advert. You will have the option to log in with LinkedIn or Facebook, alternatively you can create an account by clicking on Apply Now.



If you already have an account you can enter your login information. If you have not yet registered as a user, click on Create an account to apply for our career opportunities.

Once logged in, you will be directed to the My Candidate Profile page, where you will need to enter your contact details and upload your CV. If you are using an existing candidate profile, please verify the information is up to date.

When you click Next, you will be taken to the application page for the vacancy. Enter the personal information in the application form. Some of this will already be pre-populated using the information in your profile. You should answer all the Questions.

Note: Fields with a red asterisk (*) are mandatory to complete.



You can save your application for completion at a later date at any time by clicking on the Save button in the bottom right hand corner.

Note: Clicking on Save will not submit your application for consideration.

You can continue with a saved application by clicking on Job Management in your Candidate Profile and selecting Saved Applications.



Using the drop down menu under Actions, click on Apply to continue with your application.

When you have completed your application, click on the Apply button at the bottom of the page to submit your application for consideration.

Confirmation that your application has been submitted will come up on the next screen. You will also receive an email confirming your application has been submitted.

Career Opportunities: Customer Service Representative Your application has been sent. Thank your Return to Jobs search page Return to Jobs applied

I have clicked on apply, but nothing has happened?

Please ensure you have enabled pop-ups on your internet browser for this website.

How can I check on the progress of my application?

Sign in to your candidate profile from the <u>Tata Steel Careers</u> web page and click on View Profile. Click on Job Management and select Jobs Applied.



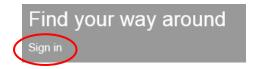


On this page you can view all the jobs you have applied for, the status of your application and other details such as date applied, and job location.



How can I amend my application?

Sign in to your candidate profile from the <u>Tata Steel Careers</u> web page and click on View Profile. Click on Job Management and select Jobs Applied.



HOME JOB SEARCH	JOB MANAGEMENT	PASSWORD	MANAGEMENT MY PROFILE
JOBS APPLIED SAVI	ED SEARCHES/ALERTS	SAVED JOBS	SAVED APPLICATIONS

Using the drop down menu under Actions, click on View/Edit Application and Add Attachments.

Career Opportunities: Jobs Applied

ob Title △	Actions	Req ID	Date Applied	Status
ustomer Service Representative	Select V	14501	11/05/2017	In Progress
fanufacturing Operative			2017	Unsuccessful
Manufacturing Trainees	 € Withdraw Ap	pplication	2017	In Progress
Mechanical Engineering Graduate Stocksbridge	View/Edit Ap	plication and Add A	ttachments 2016	Withdrawn Application

You will then be able to make any necessary changes to your application including versions of your CV. When your changes have been made, click on the update button in the bottom right hand corner.

Note: You will not be able to make any amendments to your application after the advertising closing date.

How can I withdraw my application?

Sign in to your candidate profile from the <u>Tata Steel Careers</u> web page and click on View Profile. Click on Job Management and select Jobs Applied.



HOME JOB SEARCH	JOB MANAGEMENT	PASSWORD	MANAGEMENT MY PROFILE
JOBS APPLIED SAV	ED SEARCHES/ALERTS	SAVED JOBS	SAVED APPLICATIONS

Using the drop down menu under Actions, click on Withdraw Application.

Career Opportunities: Jobs Applied

ob Title △	Actions	Req ID	Date Applied	Status
Customer Service Representative	Select V	14501	11/05/2017	In Progress
Manufacturing Operative	View CV		2017	Unsuccessful
Manufacturing Trainees	⊘ Withdraw Ap	plication	2017	In Progress
Mechanical Engineering Graduate Stocksbridge	View/Edit Ap	plication and Add A	ttachments 2016	Withdrawn Application

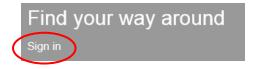
A pop up message will ask if you are sure you want to withdraw your application. Click on OK to confirm you would like to withdraw your application. A new pop up message will confirm that your application has been withdrawn and the status will be updated on your jobs list.



Email Alerts

I would like to create a 'Job Alert' search

Sign in to your candidate profile from the <u>Tata Steel Careers</u> web page and click on View Profile. Click on Job Management and select Saved Searches/Alerts.





Click on Create New Job Alert. A new screen will open, enter the name of the search/alert and select the option for email me from the drop down selection, enter other relevant information as per the requirement of search and then click on the Save button.

The job alerts page will then display the details for the job alert created





I would like to edit or delete a 'Job Alert' search

Sign in to your candidate profile from the <u>Tata Steel Careers</u> web page and click on View Profile. Click on Job Management and select Saved Searches/Alerts.





Click on the drop down menu under the Actions column and click on Edit or Delete as appropriate.



My Account

How do I create a profile without applying for a vacancy? (Join our Talent Community)

On the <u>Tata Steel Careers</u> web page, click on <u>Sign</u> in on the grey menu box. A new page will open, click on <u>New Member</u>.



Fill out the profile information as required.

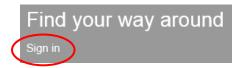
	rom joining our talent community your job search preferences using 'My Job Agents' below
Profile Information Already a member? Sign in	
Email*	I
	We have given you a password. Personates I7
First Name*	
Last Name*	
Phone Number ^a	
	$\overline{\mathbf{M}}$ It is ok if a recruiter contacts me with open jobs

You will then be able to create and save a job alert search.

Note: Fields with an asterisk (*) are mandatory to complete.

I would like to change my registered details

Sign in to your candidate profile from the <u>Tata Steel Careers</u> web page and click on View Profile. Click on My Profile



HOME JOB SEARCH JOB MANAGEMENT PASSWORD MANAGEMENT MY PROFILE

On the Candidate Profile Page, enter/update the information as necessary and click Save in the top right hand corner.

I have forgotten my password - how do I access my account?

On the <u>Tata Steel Careers</u> web page, click on Sign in on the grey menu box. A new page will open, click on Forgot Password.



An email will then be sent to your email address with instructions on how to reset your password.

How do I change my password?

Sign in to your candidate profile from the <u>Tata Steel Careers</u> web page and click on View Profile. Click on Password Management.



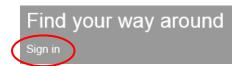
|--|

Enter your current password, new password and confirm your new password, then click on Reset Password.

Note: clicking on Password Policy brings up requirements for the password.

How do I remove my Candidate Profile?

Sign in to your candidate profile from the <u>Tata Steel Careers</u> web page and click on <u>View Profile</u>. Click on <u>My Profile</u>



HOME JOB SEARCH JOB MANAGEMENT PASSWORD MANAGEMENT MY PROFILE

Click on Delete Profile in the top right hand corner.

General

Contact the Tata Recruitment Team

If you have any further queries regarding your application or a vacancy, you can contact the Tata Recruitment team by sending an email to recruitmentuk@tatasteel.com